

## A FIVE-CENTIMETER LABORATORY THAT CAN SAVE A LIFE IN FIVE MINUTES

BLOOD TYPING SOLUTIONS Compatible with you

GRIFOLS

EMERGENCY

## ABO/Rh(D), Rh and K typing in just 5 minutes

# FAST

For more than fifty years, Grifols has been providing immunohematology professionals with products that help make blood transfusions safer. Our experience and indepth knowledge of transfusion medicine provides us with the insight to adapt technology and to provide you with **the solutions you need**.

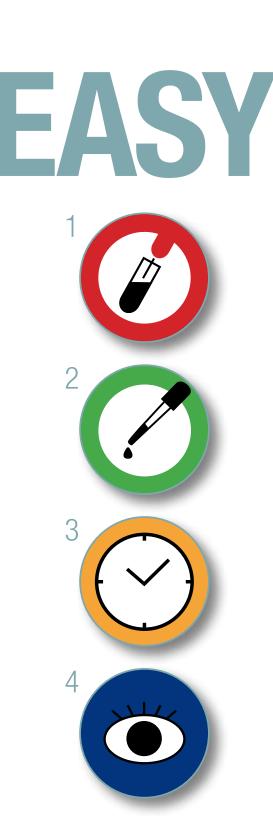
MDmulticard<sup>®</sup> is just one example.

This innovative card, based on the lateral flow technique, lets you **determine a patient's ABO Group\*, Rh (D), Rh phenotype and K** in **five minutes** with just a single drop of blood.

The card was specifically designed to simplify standard methods and optimize the work flow in extreme situations, so that patients are attended more quickly.



\*MDmulticard® is useful to perform forward ABO grouping. In life-threatening emergency situations, test procedures can be reduced and therefore reverse grouping can -in accordance with most National Guidelines- be omitted. References: BCSH Guidelines, German Guidelines



**MDmulticard**<sup>®</sup> uses a very simple, straightforward procedure requiring very little manipulation; it does not require expert knowledge in immunohematology, and **no instrumentation** is needed, so the test can be carried out anywhere.

### Four simple steps:

Prepare a red blood cell suspension with 1 drop (50 µl) of **whole blood** and 4 drops (200 µl) of Diluent F.

Dispense 2 drops (100 μl) of this suspension to the application zone.

3 After 30 seconds, add 6 drops (300 μl) of Diluent F.

Wait 5 minutes read and record the results.

**MDmulticard®** has a long shelf-life at room temperature, and requires only a small bench-top space for processing, making logistics and handling absolutely effortless.

# RELIABLE

**MDmulticard®** provides fully reliable and accurate results which are easy to interpret.

Lateral flow technology is as **sensitive** and **specific** as Column Agglutination Technology, and no further testing is required.

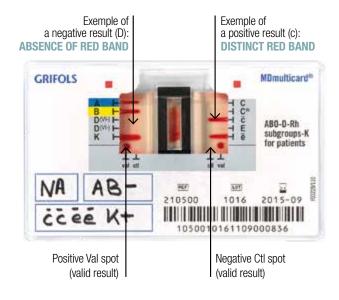
Unlike conventional tube methods, the **MDmulticard**<sup>®</sup> involves **little** user **intervention**, so the possibility of error during processing or interpretation of results is greatly reduced.

The card includes **internal controls** (val and ctl) that confirm the test integrity. These controls run automatically and no additional efforts are needed.

# STABLE

**MDmulticard®** provides stable results in five minutes that are **valid up to 72 hours** after performing the test.

As opposed to the conventional tube method, it is easy to review the results and keep a record of these if desired.



# VOT VALID FOR PRINTING! Low resolution PDF file. For high resolution files, please contact Corporate Communications corporatecomms@grifols.com

## NOST CONVENIENT METHOD FOR EMERGENCIES

MDmulticard<sup>®</sup> is ideal for use in **life-threatening emergency situations**, where patients require **immediate attention**.

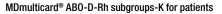
How does MDmulticard<sup>®</sup> compare to the tube method in emergencies?

- It is **EASIER** and it is also **FAST**.
- It is more **RELIABLE** and the results remain **STABLE** for longer.
- It is more COST-EFFECTIVE: MDmulticard<sup>®</sup> is ready to use with whole blood, so hospital staff need no preparation time, and no reagents are wasted.
- It provides information on **10 PARAMETERS** in one single assay, to help avoid alloimmunization of critical patients by administering them compatible Rh and K components.

### EXTRA HELP IN COMPLEX CASES

MDmulticard<sup>®</sup> is an excellent complement to your routine techniques for resolving complicated cases such as:

- Confirmation of weak phenotypes
- Typing patients with a **positive Direct Antiglobuin Test**
- Identification of double populations with a very minority population (e.g. 80% vs 20%)
- Typing of newborns with very low sample volume: minimum volume required by MDmulticard<sup>®</sup> is 25 µl.





-

12.

I BUR BUR A

MDmulticard® ABO-D-Rh subgroups-K for donors

MDmulticard® ABO-D CONFIRM for patients



MDmulticard® ABO-D CONFIRM

MDmulticard® Rh subgroups + K DOUBLE

### **MDmulticard® System:**

Choose the model that best suits your blood typing protocols:

- 10-parameter cards that include ABO/Rh(D) group, Rh phenotype and K.
- Cards with 3 or 4 ABO confirmatory parameters.
- Card for the double determination of the Rh phenotype and K.

REFERENCE	PRODUCT	PRESENTATION	PROFILE
210500	MDmulticard® ABO-D-Rh subgroups-K for patients	1 x 10 cards	A-B-D <sup>vi-</sup> -D <sup>vi-</sup> -K- C- C <sup>w</sup> - c - E - e
210501	MDmulticard® ABO-D-Rh subgroups-K for donors	1 x 10 cards	A-B- AB - D <sup>VI+</sup> -D <sup>VI-</sup> - C- c - E - e - K
210503	MDmulticard® ABO-D CONFIRM for patients	1 x 10 cards	A-B-D <sup>vi₋</sup>
210505	MDmulticard® ABO-D CONFIRM	1 x 10 cards	A-B - D <sup>VI+</sup> -D <sup>VI-</sup>
210502	MDmulticard <sup>®</sup> Rh subgroups + K <i>DOUBLE</i>	1 x 10 cards	$C_{(1)} - C_{(1)} - E_{(1)} - e_{(1)} - K_{(1)} - C_{(2)} - C_{(2)} - E_{(2)} - e_{(2)} - K_{(2)}$
210504	Diluent F	1 x 50 ml	-

Г

٦

#### **Grifols International, S. A.** Av. de la Generalitat, 152

08174 Sant Cugat del Vallès - ESPAÑA Tel. +34 935 710 500 Fax. +34 935 710 267

L

MDmulticard<sup>®</sup> System complies with the Directive 98/79/EC of the European Parliament and of the Council on in vitro diagnostic medical devices. CE Mark Certification.



3733/1 3/8/2015